Children and Young Person's Scrutiny Panel – 10th February 2021

Situational Awareness Report: COVID-19 in Merton

age 1

Dr Dagmar Zeuner, Director of Public Health

Merton Public Health Intelligence

4th February 2021

Enquiries: ben.bezuidenhout@merton.gov.uk



Summary key messages

London overview

- Estimated cases rate positivity (1st Feb) in London is 2,460 per 100,000 (ONS)
- The current estimated London R value is between 0.6 and 0.9.

Cases (28th January – 3rd February):

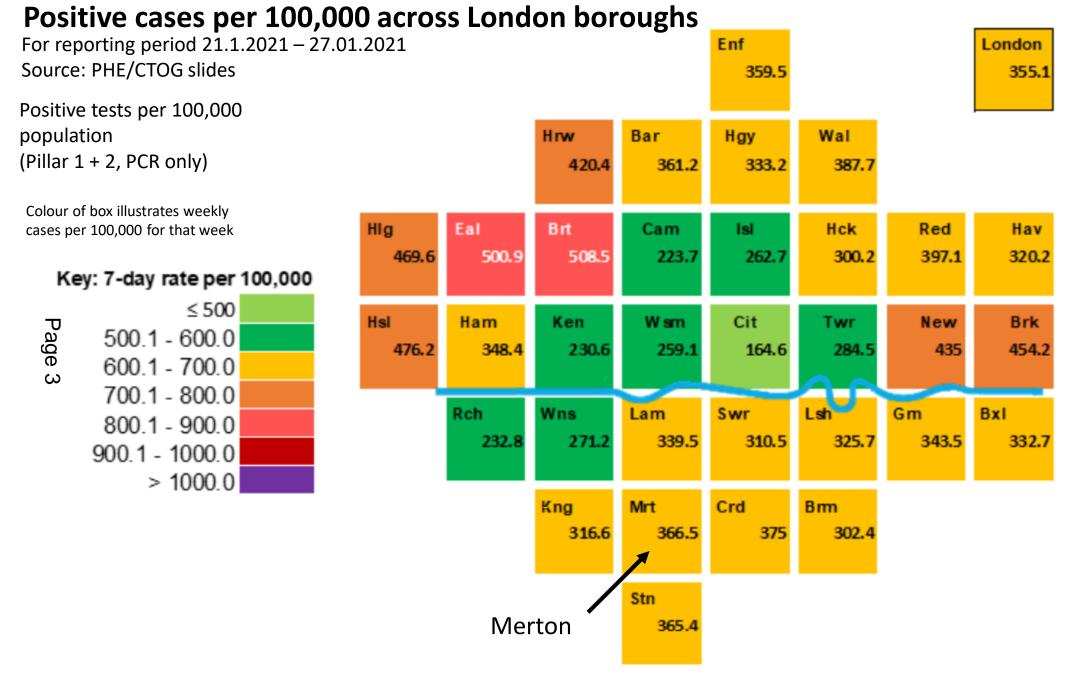
- 7 day case rate (all ages) 289.3 cases per 100,000 (down from 429.5 previous week).
- There were 621 new COVID cases in Merton.
- ÄJK COVID variant: estimated to be responsible for 96% of cases in Merton for the period 11th Jan 24th Jan.

Deaths:

• There 43 new registered Merton COVID deaths for the week ending 22nd January. In total Merton has seen 376 deaths due to COVID.

Testing (26th January – 1st February / pillar 2 PCR tests only – this excludes Lateral Flow tests):

- 7 day testing rate 267.8 daily tests per 100,000.
- 7 day test positivity increased to 14.5%.

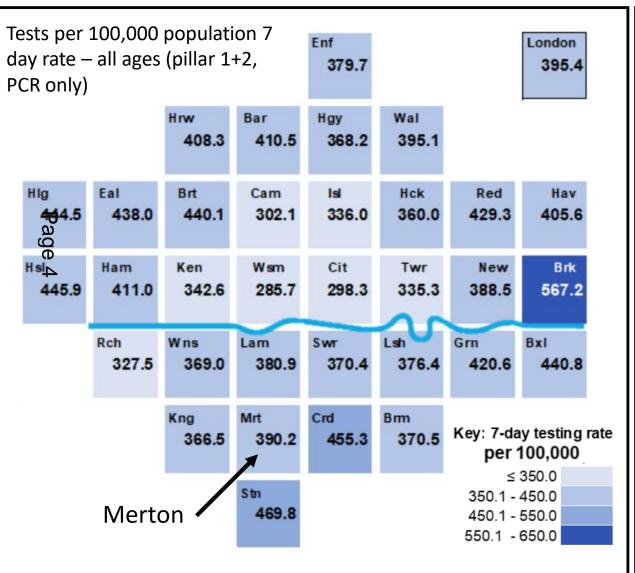


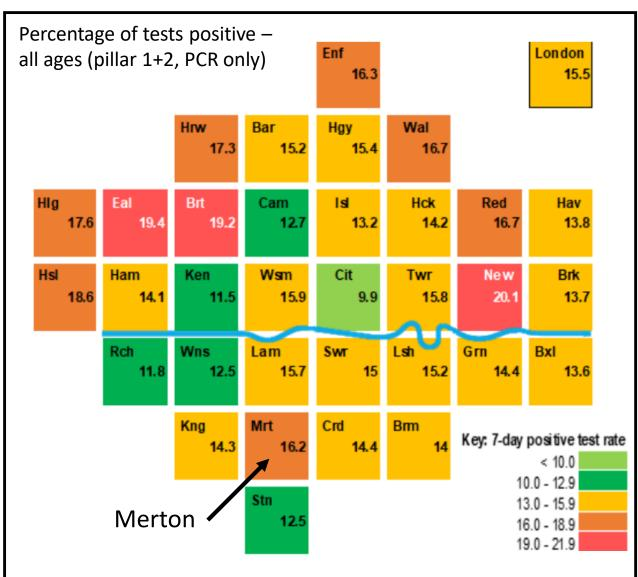
Individuals tested per 100,000 and test positivity across London boroughs

For reporting period 21.1.2021 – 27.01.2021

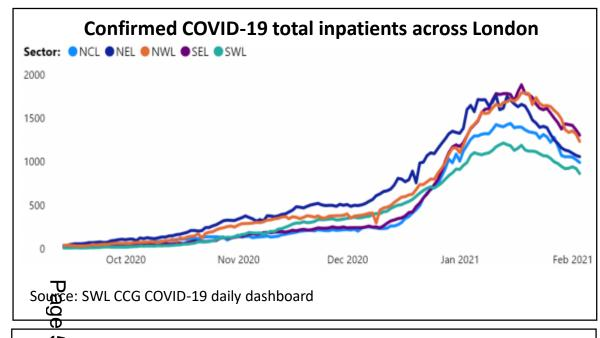
Source: PHE/CTTOG slides

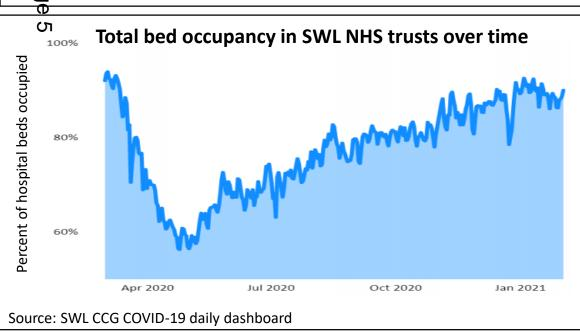
Colour of box illustrates weekly cases per 100,000 for that week

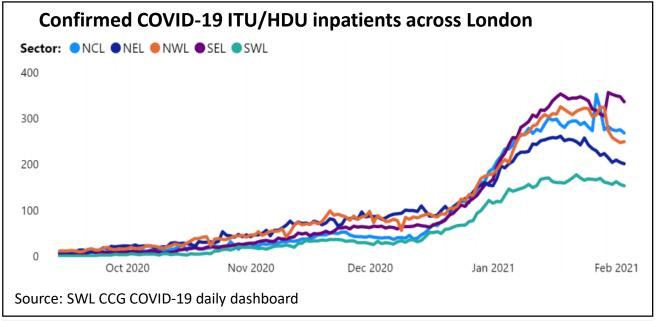


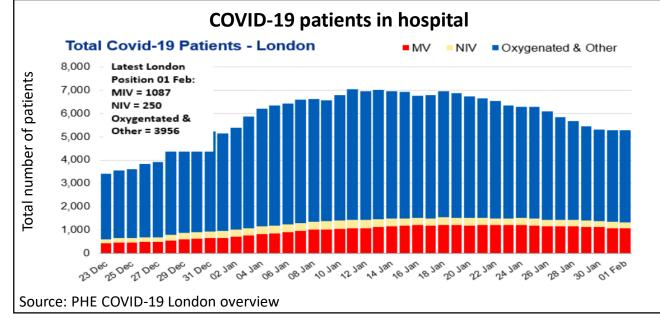


COVID-19 and NHS-related indicators for London (all figures are numbers unless stated)









Local analysis: COVID-19 cases and testing

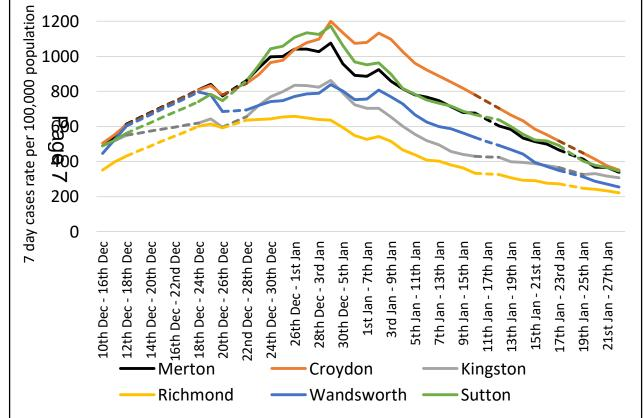
age 6



Positive COVID-19 cases per 100,000 and age breakdown of cases among South West London boroughs

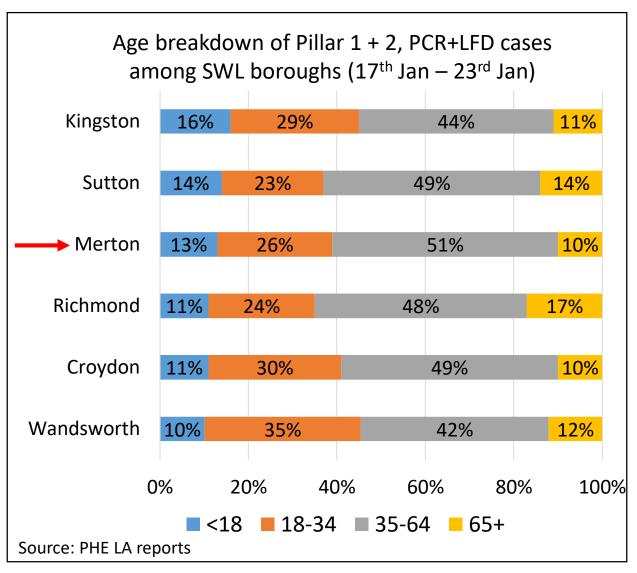
Rolling 7-day rate of confirmed positive cases per 100,000 population in Merton compared to other South West London boroughs (Pillar 1 & 2, PCR + LFDs)

Key message: Merton has the third highest rate of cases among SWL boroughs



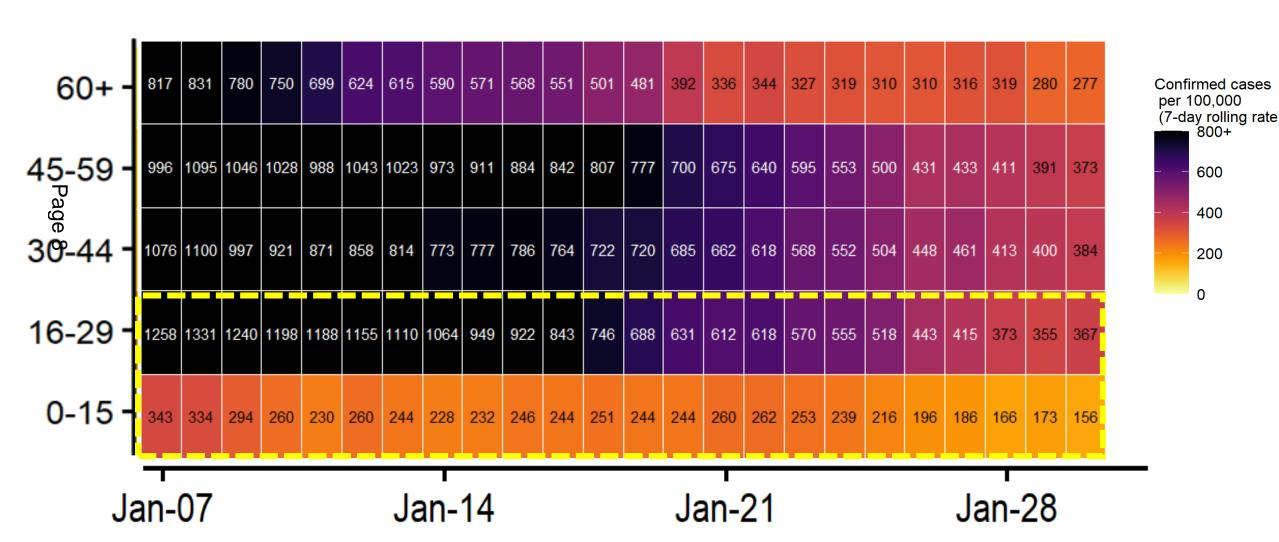
Please note there were reporting gaps in December and January. Dotted lines refers to periods when data was not available.

Source: PHE Daily Surveillance Report



COVID-19 cases rates in Merton by age group heat map over time 7-day rolling total case rates per 100,000 (Pillar 2 PCR only)

Source: PHE/PHEC Daily Report Reporting frequency: Daily



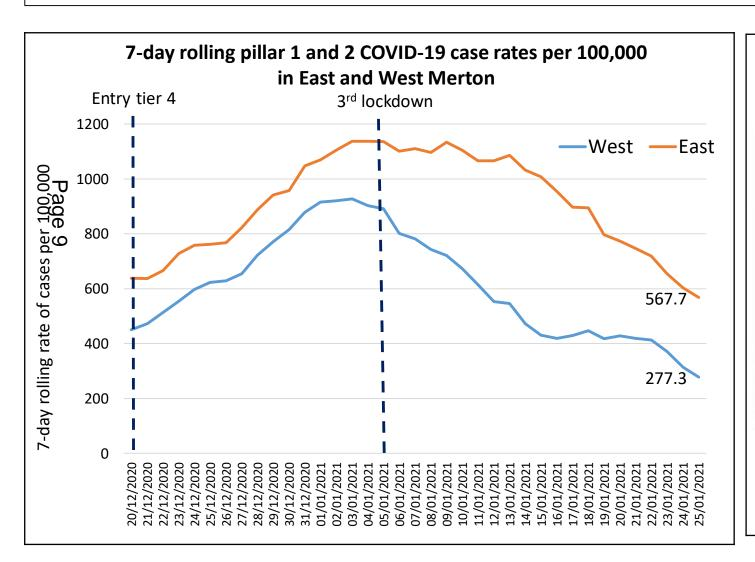
Source: PHE/Merton LA report


Rate of Pillar 2 PCR confirmed COVID-19 cases in East and West Merton

Source: LSAT daily line list

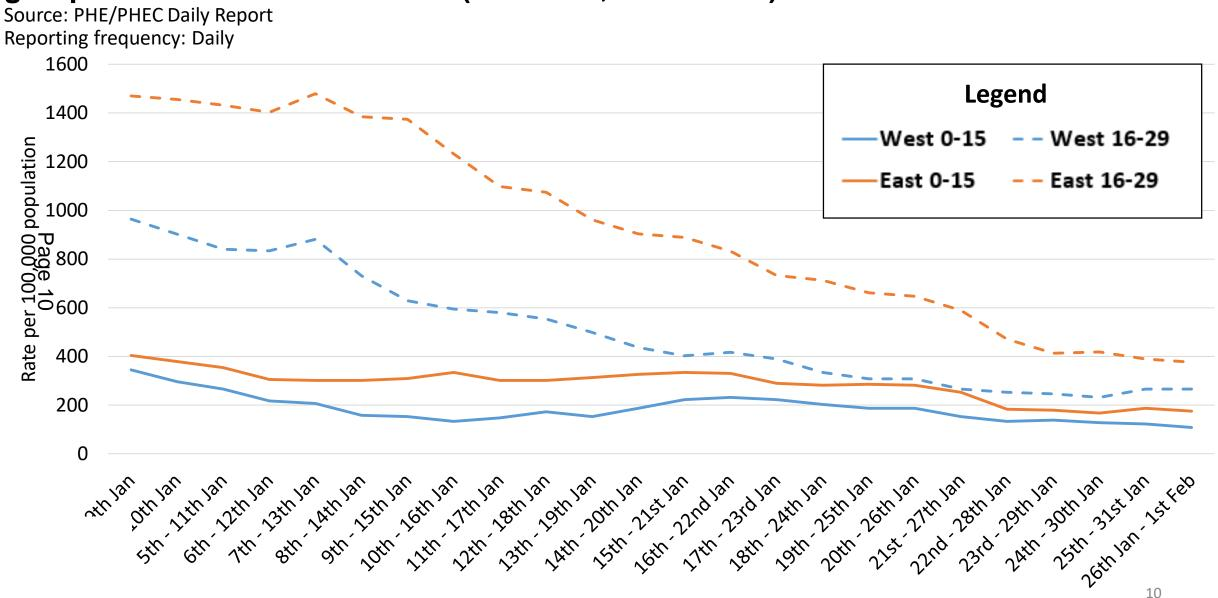
Key Message:

• East Merton has higher rates of cases than West Merton.





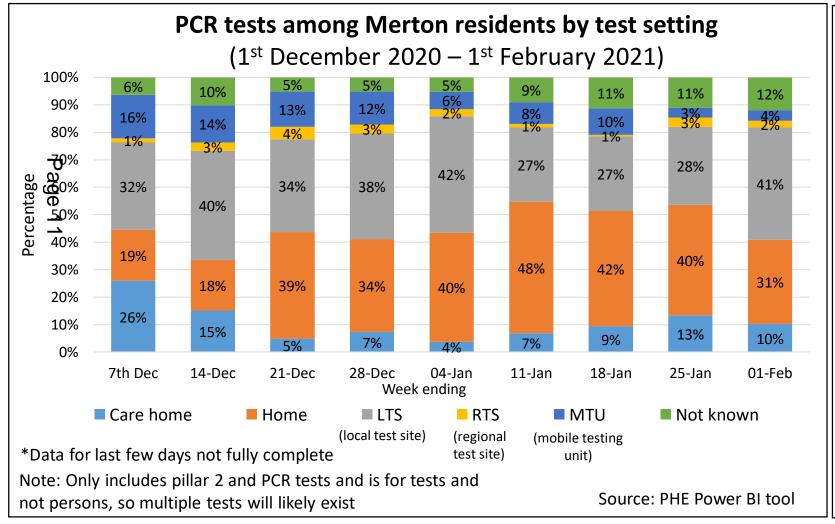
COVID-19 rate of cases per 100,000 7-day rolling rate among younger age groups in East and West Merton (Pillar 1+2, PCR+LFDs)

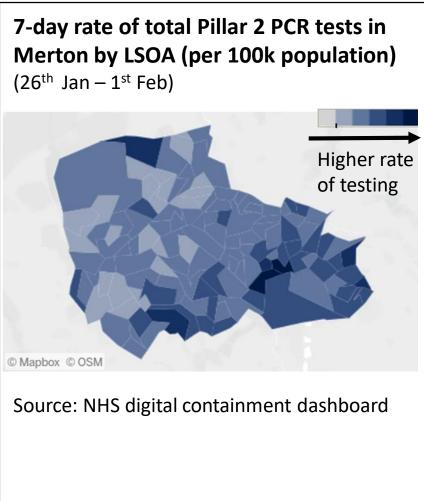


Covid-19 PCR Tests from Pillar 2 by Merton Residents overview

Key Messages:

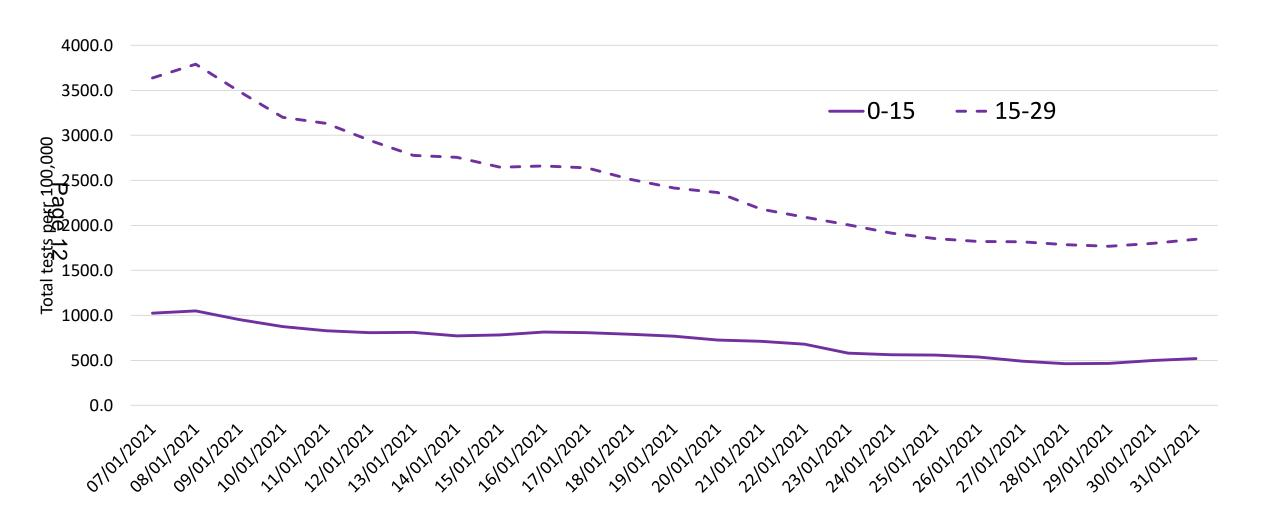
- Local testing sites (LTS) ranged from 27% to 42% of Merton resident (1st Dec 2020 1st Feb 2021).
- MTU's account for 3-16% of Merton resident tests and 9.5% over the 9 week time period.





Pillar 2 PCR 7-day rolling test rate per 100,000 among Merton residents 0-15s and 15-29s

Source: PHE PowerBI

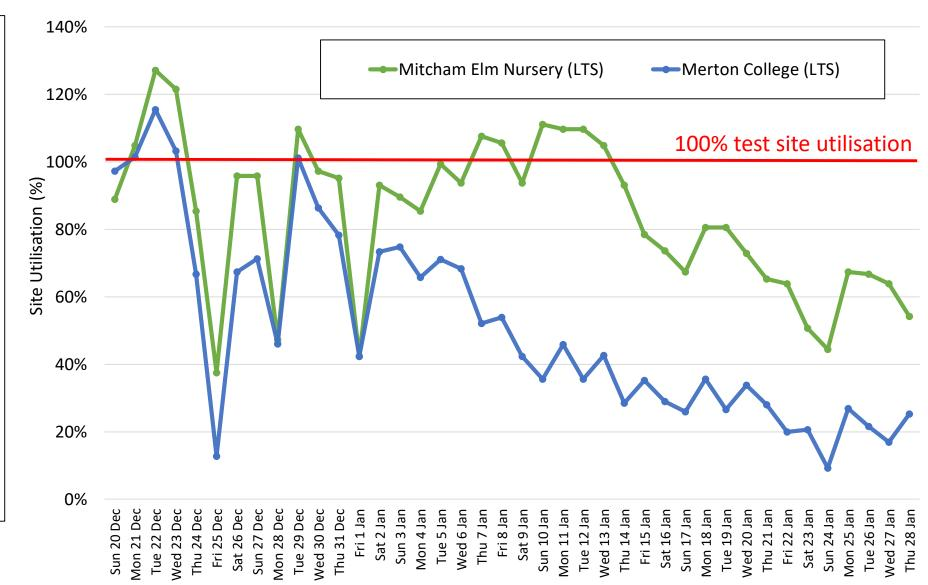


Covid-19 PCR LTS Utilisation (20th Dec 2020 – 28th Jan 2021)

Key Messages:

- Local site capacity:
 Mitcham Elm: 144;
 Merton College: 432;
 (Source: RSP Merton).
- Utility at both LTS declined since early (Merton College) to Page mid (Mitcham Elm)

 January and are well within capacity.
- Average for January:
 - Mitcham Elm (81%)
 - Merton College (39%)

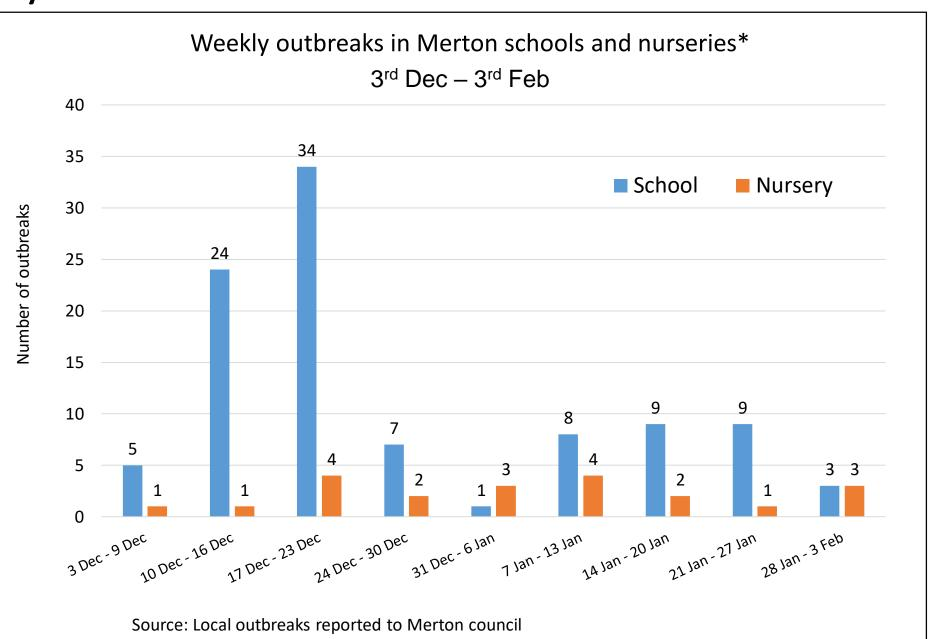


Local School and nursery COVID-19 outbreaks in Merton

Key messages

• There have been fewer outbreaks in Merton schools in January compared to December due to Christmas holidays and new Glockdown.

*Outbreak defined as setting with two or more confirmed cases.



Merton schools update



Schools overview and attendance in Merton

Key messages

Update

- Since 4th January all primary and secondary schools in Merton are only open to vulnerable children and the children of key workers.
- Special schools have been asked to remain open to all pupils.
- Following clarification by the Government in the second week of term, primary schools have also opened their Nursery classes to all children.
- Schools continue to look to their risk assessments to ensure that measures are in line with government guidance to mitigate risk.
- Schools in the Pollards Hill ward continue to operate as per the rest of Merton in line with national lockdown guidance, with one-off enhanced testing taking place.
- The Prime Minister has announced that schools will not open fully before 8th March. Schools will be given at least two weeks notice of the confirmed date.

Attendance figures

- Attendance in primary schools has been increasing steadily in many schools over January.
- 15/44 primary schools now reporting over 80 pupils attending on a daily basis.
- Face to face attendance in secondary schools continues to hover at around 65%.

Testing overview in Merton schools

Key messages

Secondary schools

- In line with national guidance, Merton secondary schools used LFDs to test all students who are attending face to face on their return after the Christmas holidays.
- They are testing staff twice weekly.
- Testing in secondary schools is taking place on site.

Pम्mary schools

- Merton primary schools are testing staff on a weekly basis using home LFD kits.
- In addition, going beyond the national guidance, a number of schools are continuing to test students attending face to face on a weekly basis.

This page is intentionally left blank